

### **GROW First Quarter 2018 Results Webcast**

Frank Holmes, CEO and Chief Investment Officer

Susan McGee, President, General Counsel and Chief Compliance Officer

Lisa Callicotte, Chief Financial Officer



November 10, 2017 • 17-396

# **Today's Presenters**



Frank Holmes



Susan McGee



Lisa Callicotte



Holly Schoenfeldt



# **Forward-Looking Statements**

During this webcast we may make forward-looking statements about our relative business outlook. Any forward-looking statements and all other statements made during this webcast that don't pertain to historical facts are subject to risks and uncertainties that may materially affect actual results. Please refer to our press release and the corresponding Form 10-Q filing for more detail on factors that could cause actual results to differ materially from any described today in forward-looking statements. Any such statements are made as of today, and U.S. Global Investors accepts no obligation to update them in the future.



# About U.S. Global Investors (GROW)

- U.S. Global Investors, Inc. is an innovative investment manager with vast experience in global markets and specialized sectors.
- Founded as an investment club, the company became a registered investment adviser in 1968 and has a longstanding history of global investing and launching first-of-their kind investment products, including the first no-load gold fund.
- U.S. Global Investors is well known for expertise in gold and precious metals, natural resources and emerging markets.







- Strive to be the "Go-to" stock for exposure to emerging markets, resources and digital currencies
- Debt-free, strong balance sheet with a reflexive cost structure
- Monthly dividend and return on equity discipline



# BEST 2016 WINNERS OF THE MINING JOURNAL'S AMERICAS BASED FUND MANAGER AWARD



Frank Holmes & Ralph Aldis US Global Investors

Michael P. Byrum & Ryan A. Harder Rydex Precious metals





# **Top Institutional Holders of GROW**

F I M group	1. Financial and Investment Management Group	17%
TheRoyceFunds	2. Royce and Associates	12%
Vanguard®	3. The Vanguard Group	4%
	4. Koshinski Asset Management, Inc.	3%
	5. BlackRock Institutional Trust Company	3%

Percentage of shares outstanding

Source: NASDAQ, Data as of September 2017



# **GROW Dividends** — Paid Monthly

Consistently paid for more than



Current yield at share price of \$2.13 as of 9/29/2017



Monthly dividend payment of \$.0025 Approved through December 2017



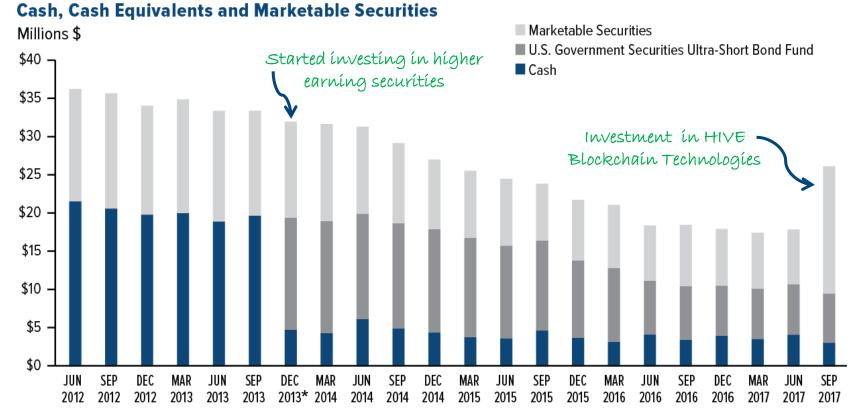


# **Share Repurchase Program in Motion**

- The board approved a repurchase of up to \$2.75 million of its outstanding common stock on the open market through calendar year 2017
- For the three months ended September 30, 2017, the Company repurchased 9,199 class A shares using cash of \$14,000
- May be suspended or discontinued at any time
- As evidenced by regulatory filings, Frank Holmes is purchasing shares of GROW pursuant to a Rule 10b-18 plan



### **Balance Sheet Strength – No Debt**

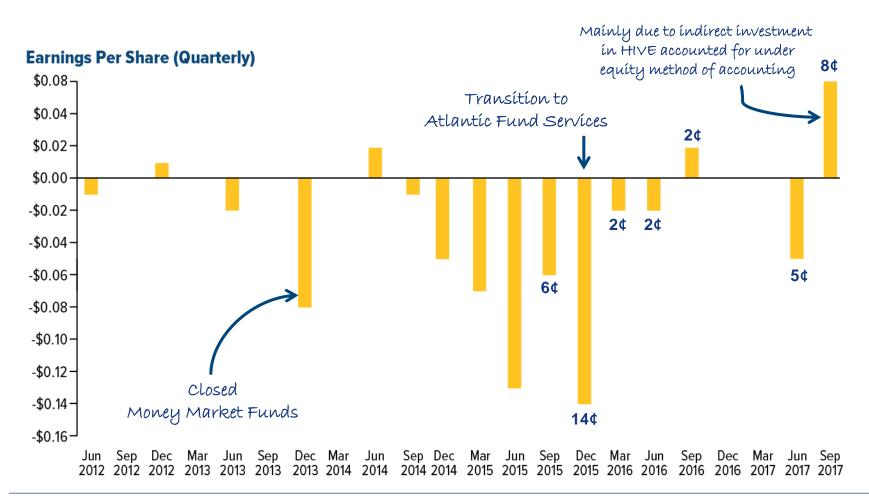


\* The change in cash and cash equivalents was due to the company moving assets into the U.S. Government Securities Ultra-Short Bond Fund.



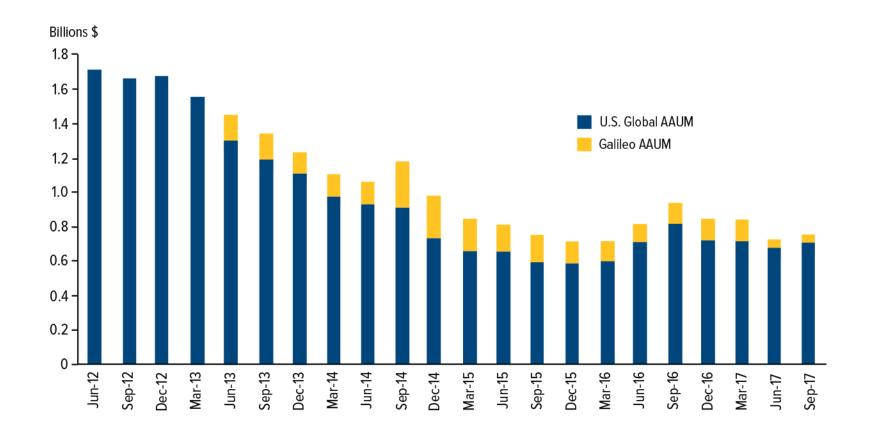
### **Earnings Per Share Quarterly**

CORPORATE EVENTS IMPACTING EARNINGS





### Quarterly Average Assets Under Management Remain Stable



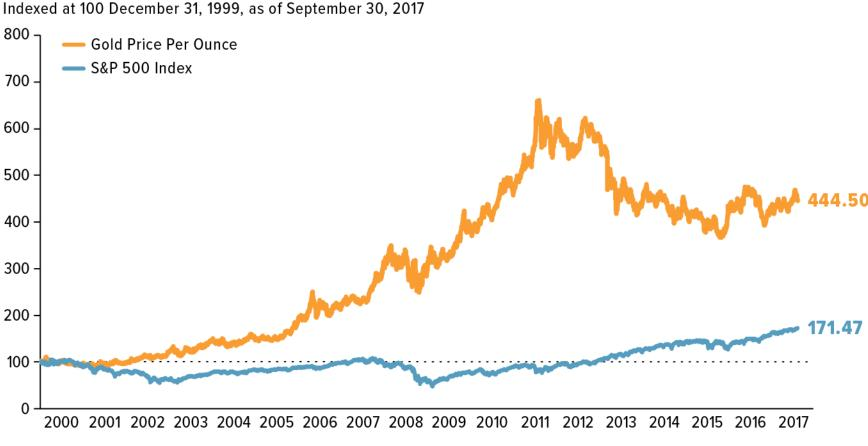


# Digital Data Mining – From Trading Stocks to Digital Currencies



#### Did You Know? For More Than a Decade, Gold Has Outperformed the Stock Market

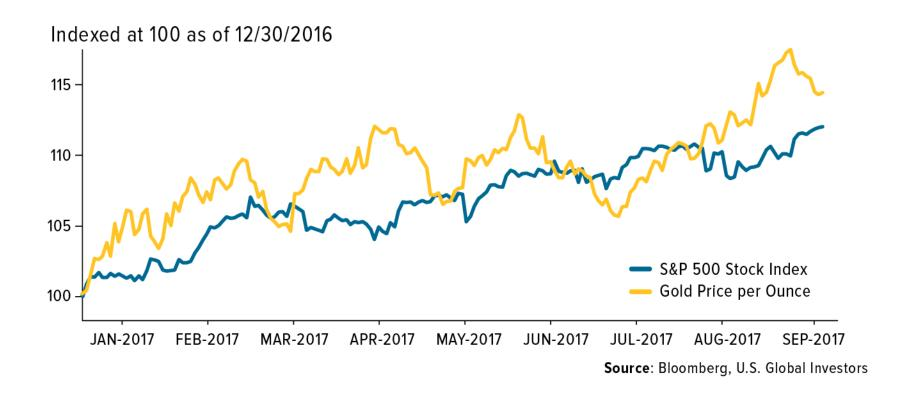
#### **Gold Price Has Beaten the Market So Far this Century**



Past performance does not guarantee future results. Source: Bloomberg, U.S. Global Investors



### **Gold Has Outperformed the Market Year-to-Date**





## Sharing Insights With CNBC, Bloomberg TV and BNN Canada Usually Means Defending Gold



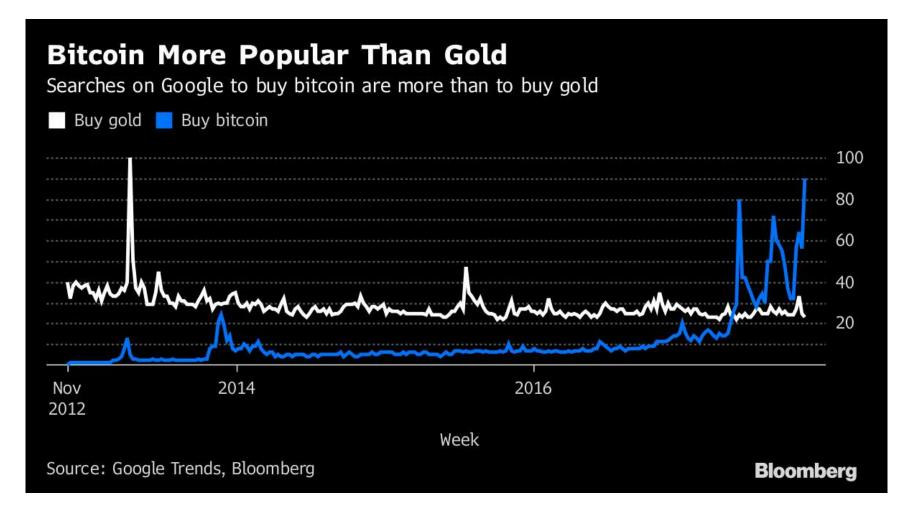




I spoke about gold on Bloomberg TV this week with Alix Steel and Scarlet Fu.



#### "Buy Bitcoin" Overtakes "Buy Gold" as Online Search Phrase





#### **Elvis is Alive! Haha!**





#### Disclaimer: Elvis Presley's public figure is in no way related to U.S. Global Investors or its funds.



usfunds.com November 2017 | 17-396

# **Managing Expectations**

See Our Managing Expectations Whitepaper at usfunds.com



#### **Understanding Volatility of Asset Classes**

Standard deviation based on 10-year daily data as of 9/30/2017


	Daily	Rolling 1 Year
U.S. Global Investors (GROW)	±4%	±48%
NYSE Arca Exchange Gold BUGS Index	±3%	±41%
Gold Bullion	±1%	±19%
S&P 500 Index (SPX)	±1%	±18%
Oil	±3%	±39%
Dollar Index	±1%	±9%

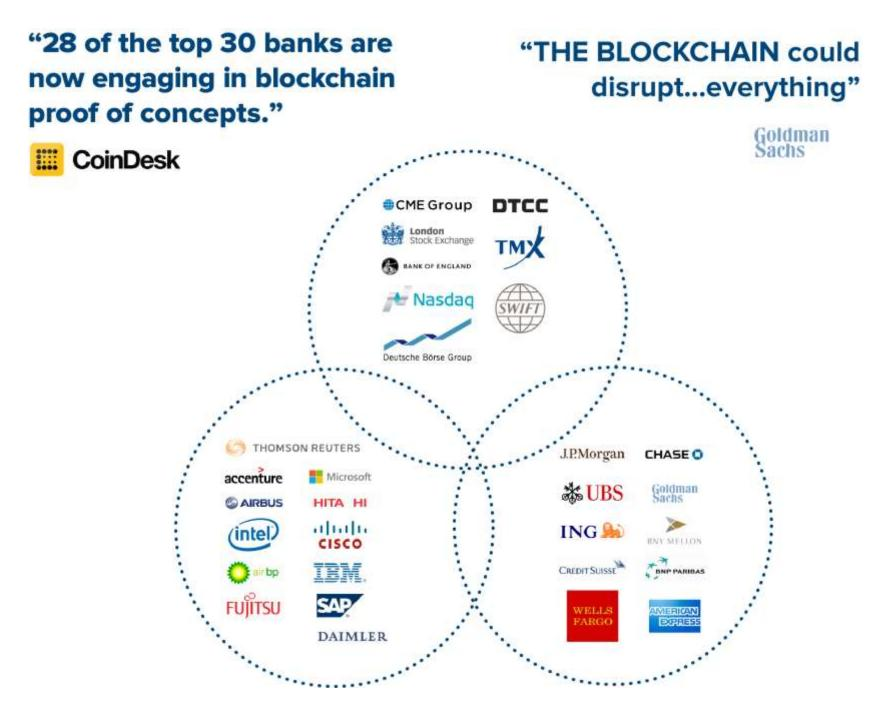


Source: Bloomberg, U.S. Global Investors



# WHAT IS BLOCKCHAIN?





Major Banks Have Become Bullish on Cryptocurrency

# FINANCIAL INSTITUTIONS FILED 2,700 PATENTS IN BLOCKCHAIN TECHNOLOGY

J.P.Morgan

CREDIT SUISSE





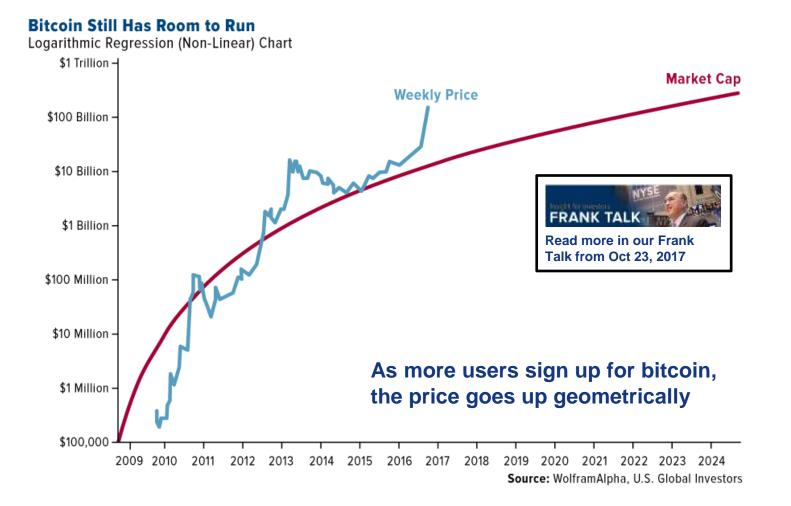


WELLS FARGO





## Metcalfe's Law Suggests Crypto Prices Could Keep Rising





Number of Coinbase Digital Wallet Users Has More Than Doubled Since Beginning of the Year

## coinbase

# One of the Biggest Bitcoin Exchanges Just Added 100,000 Users in a Single Day

#### By Brandon Kochkodin

November 02, 2017 10:59 AM

Source: Bloomberg, Coinbase



## Fidelity Is Mining Bitcoin Says CEO Abigail Johnson

# THE WALL STREET JOURNAL.

# Bitcoin's Unlikely Evangelist: Fidelity CEO Abigail Johnson

In a rare public speech, she urges making digital currency more accessible for individuals and institutions





### **Coinbase: A Digital Currency Wallet**

# coinbase

	SELL DIG Coinbase is the world's most po sell bitcoin, ethereum,		ICY
	Enter your email address	Get Started	
THE WALL STREET JOURNAL	Bloomberg	The New York Times	TIME
\$20.0B IN DIGITAL CURRENCY EXCHANGED	32 COUNTRIE SUPPORTE	s cu	.7M



### USAA & Fidelity Members Are Tracking Their Bitcoin Wallets Online



Add a Non-USAA Account	🔅 Reorde	r and Customize Gro	oups and Accour
My Non-USAA Accounts		Balance \$372.57	Amount Owed
C BTC WALLET	I want to 👻	\$16,506.80 49,2M bits	
<b><u>BTC VAULT</u></b> 6254	I want to 👻	\$335.84 80,126 bits	
WELLS FARGO 1245	I want to 💌	\$512.36 as of 5 min ago	
Banking (1)	III View Analysis	Balance \$2,105	Amount Owed
USAA SECURE CHECKING	I want to 💌	\$2,105	
Services (0)			



ROLLOVER IRA 106443689	\$12,272.15
Non-Fidelity Digital Currency	\$444.33
LTC Wallet	\$18.33 0.62214738 LTC AS OF 06/14/2017 2:28 PM ET
ETH Wallet	\$359.70 0.97743112 ETH AS OF 06/14/2017 2:28 PM ET
BTC Wallet	\$66.30 0.02565621 BTC AS OF 06/14/2017

#### Source: www.usaa.com



### **Who Accepts Bitcoins As Payment?**



Source: ZeroHedge, 99Bitcoins.com, U.S. Global Investors



# SOMEBODY JUST BOUGHT A HOUSE WITH BITCOIN ZeroHedge

In September, CoinTelegraph reported that the first-ever, bitcoin-only real estate transaction was completed in Texas

30

# Genesis Mining Explains – Mining on the Blockchain



## Marco Streng, Co-Founder & CEO of Genesis Group Gives TEDx Talk on Bitcoin







# U.S. Global Investors Announces Strategic Investment in HIVE Blockchain Technologies Ltd. with Frank Holmes Becoming Chairman of Board



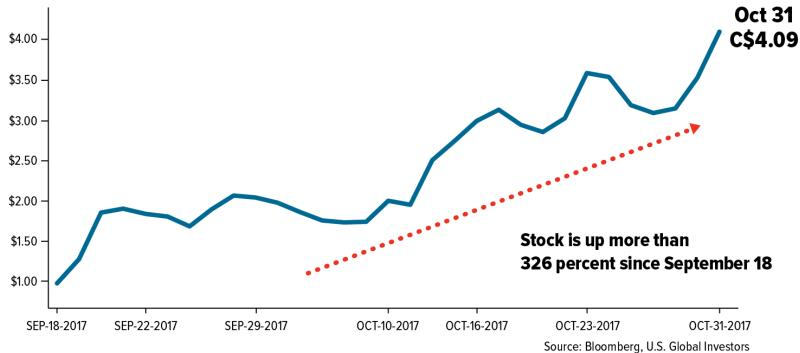


Frank Holmes has been appointed non-executive chairman of the Board of Directors of HIVE Blockchain Technologies. Both Mr. Holmes and U.S. Global Investors own shares of HIVE, directly and indirectly.



## Bloomberg Writes: HIVE Has Bitcoin Investors Buzzing

#### **HIVE's Stock Price Continues to Climb Since Revamp**

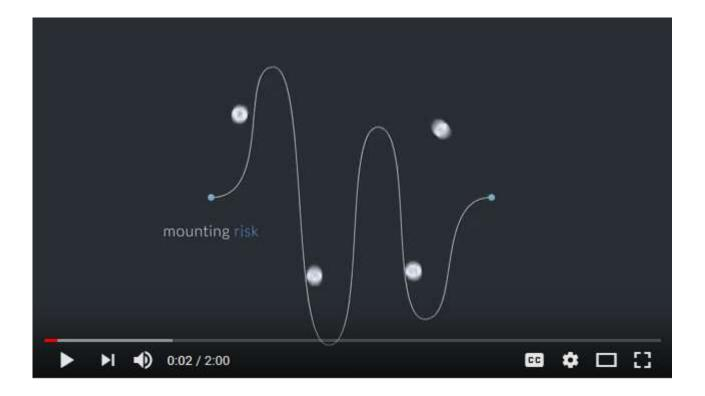


Stock Price In Canadian Dollars

HIVE Blockchain Technologies Ltd. (formerly, Leeta Gold Corp.) announced the commencement of trading in its common shares on the TSX Venture Exchange under the ticker symbol "HIVE" effective September 18, 2017.



# Introducing HIVE Blockchain Technologies



## U.S. Global Investors, Inc. (GROW) Income Statement – Financial Analysis



### Lisa Callicotte CFO



# **USGI's Investment in HIVE**

- Direct Investment
  - USGI (Canada) owns 10 Million Shares
  - Investment Securities Available-for-Sale
- Indirect Investment
  - Galileo Partners Fund owns 6.7 million shares of HIVE
  - USGI (Canada) owns 30% of Galileo Partners Fund
  - Equity Method Investment



H I V =

## **Consolidated Statements of Operations (Unaudited)** (dollars in thousands, except per share data)

Operating Revenues	Quarter Ended September 30,			
Operating Revenues	2017			2016
Advisory fees	\$	1,433	\$	1,891
Administrative service fees		57		90
	\$	1,490	\$	1,981
Operating Expenses				
Employee compensation and benefits	\$	901	\$	987
General and administrative		948		870
Advertising		59		29
Depreciation and amortization		61		64
	\$	1,969	\$	1,950
Operating Income (Loss)		(479)		31



# **Consolidated Statements of Operations (Unaudited)**

#### (dollars in thousands, except per share amounts)

	(	Quarter Ended September 30,		
	2017		2016	
Operating Income (Loss)	\$	(479)	\$	31
Investment income		209		253
Income from equity method investment		1,513		-
Other income		3		-
Total Other Income		1,725		253
Income Before Income Taxes		1,246		284
Provision for Income Taxes				
Tax expense		10		20
Net Income		1,236		264
Less: Net Income (Loss) Attributable to Non-Controlling Interest		(34)		1
Net Income Attributable to U.S. Global Investors, Inc.	\$	1,270	\$	263
Earnings Per Share Attributable to U.S. Global Investors, Inc.				
Basic	\$	0.08	\$	0.02
Diluted	\$	0.08	\$	0.02
Basic weighted average number of common shares outstanding		15,182,651		15,240,957
Diluted weighted average number of common shares outstanding		15,182,651		15,240,957



# **Consolidated Balance Sheets**

#### (dollars in thousands)

Assets	ember 30, 2017 audited)	June	30, 2017
Current Assets			
Cash and cash equivalents	\$ 2,973	\$	3,958
Restricted cash	1,000		1,000
Investment securities – trading, at fair value	7,511		9,720
Accounts and other receivables	575		520
Note receivable	1,964		1,952
Prepaid expenses	 230		315
Total Current Assets	14,253		17,465
Net Property and Equipment	2,154		2,212
Other Assets			
Investment securities – available-for-sale, at fair value	14,944		3,401
Other investments	2,119		2,130
Equity method investment	2,013		-
Note receivable, long term	234		234
Other assets, long term	68		78
Total Other Assets	19,378		5,843
Total Assets	\$ 35,785	\$	25,520



# **Consolidated Balance Sheets**

#### (dollars in thousands)

Liabilities and Shareholders' Equity	September 30, 2017 (Unaudited)	June 30, 2017	
Current Liabilities			
Accounts payable	\$ 104	\$ 118	
Accrued compensation and related costs	336	390	
Dividends payable	114	114	
Other accrued expenses	579	544	
Total Current Liabilities	1,133	1,166	
Commitments and Contingencies (Note 11)			
Shareholders' Equity			
Common stock (class A) - \$0.025 par value; nonvoting; authorized, 28,000,000 shares; issued, 13,866,601 shares at September 30, 2017 and June 30, 2017	347	347	
Common stock (class B) - \$0.025 par value; nonvoting; authorized, 4,500,000 shares; no shares issued	-	-	
Convertible common stock (class C) - \$0.025 par value; voting; authorized, 3,500,000 shares; issued, 2,068,947 shares at September 30, 2017 and June 30, 2017	52	52	
Additional paid-in-capital	15,645	15,646	
Treasury stock, class A shares at cost; 758,622 and 751,303 shares at September 30, 2017 and June 30, 2017, respectively	(1,770)	(1,760)	
Accumulated other comprehensive income (loss), net of tax	9,433	264	
Retained Earnings	10,477	9,321	
Total U.S. Global Investors Inc. Shareholders' Equity	34,184	23,870	
Non-Controlling Interest in Subsidiary	469	484	
Total Shareholders' Equity	34,653	24,354	
Total Liabilities and Shareholders' Equity	\$ 35,786	\$ 25,520	



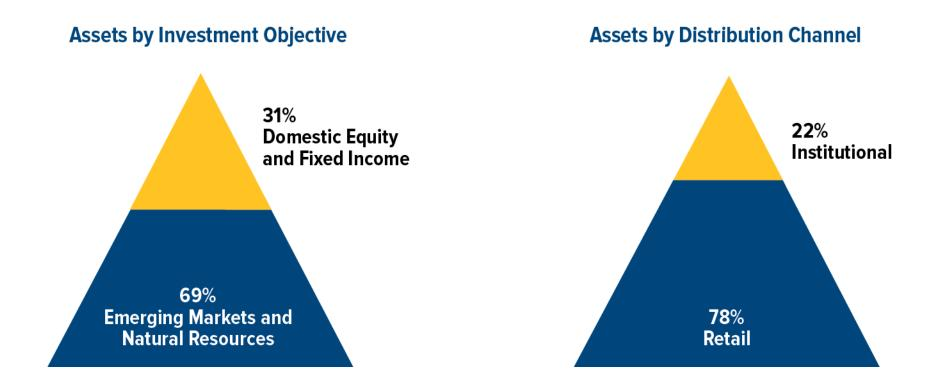
# **Significant Events**



## Susan McGee President, General Counsel and Chief Compliance Officer



# Asset Breakdown — U.S. Global Investors Funds



Data for SEC-registered mutual funds as of September 30, 2017



# U.S. Global Investors THE MARKET IS OPEN

RAILWAYLTD (CP)

**U.S. Global Investors** 

TSX: GOGO

THE MARKET IS OPEN

> Toronto Stock Exchange

POW

CAPITAL

To

LAUNCHED SEPTEMBER 29, 2017

GOGO:TS)

### RECOGNIZED FOR ACTIVE MANAGEMENT BY THOMSON REUTERS LIPPER WITH TWO LIPPER FUND AWARDS

#### Learn more at www.usfunds.com



# Newsletter Recommendations for U.S. Global Investors Funds

MONEY MAP REPORT





Real Wealth Report













#### CEO<sub>A</sub>CA





No-Load Mutual Fund Selections & Timing Newsletter



# **Branding and Marketing of GROW**



- 22 TV/Radio/Podcasts
- 28 Total Interviews
- 508 Web Mentions

- 23 Frank Talk Blog Entries
- 66 Newsletter Recommendations

Data from July 2017 – September 2017





# **Gold Game Film Show a Success on Kitco**



# 138 episodes

# **The Street** TheStreet audience 7.8 million monthly visitors




# **GLOBAL VISITORS TO USFUNDS.COM** 513,149 Total Visitors

from September 30, 2016 - September 30, 2017



### **Recognition As an Industry Leader in Investor Education**



# **83 Mutual Fund Education Alliance STAR Awards**

The Mutual Fund Education Alliance (MFEA) is a national industry association committed to investor education, and its STAR Awards program recognizes marketing communications efforts in the mutual fund industry. The awards competition is judged by industry professionals, and based on criteria including educational value, content, design and functionality.



# SUBSCRIBE TO THE AWARD-WINNING INVESTOR ALERT AND FRANK TALK

#### usfunds.com

CLICK

HERE





All opinions expressed and data provided are subject to change without notice. Some of these opinions may not be appropriate to every investor.

The NYSE Arca Gold BUGS (Basket of Unhedged Gold Stocks) Index (HUI) is a modified equal dollar weighted index of companies involved in gold mining. The HUI Index was designed to provide significant exposure to near term movements in gold prices by including companies that do not hedge their gold production beyond 1.5 years.

The S&P 500 Stock Index is a widely recognized capitalization-weighted index of 500 common stock prices in U.S. companies.

The U.S. Trade Weighted Dollar Index provides a general indication of the international value of the U.S. dollar.

Standard deviation is a measure of the dispersion of a set of data from its mean. The more spread apart the data, the higher the deviation. Standard deviation is also known as historical volatility.

There is no guarantee that the issuers of any securities will declare dividends in the future or that, if declared, will remain at current levels or increase over time. Note that stocks and Treasury bonds differ in investment objectives, costs and expenses, liquidity, safety, guarantees or insurance, fluctuation of principal or return, and tax features.

Holdings may change daily. Holdings are reported as of the most recent quarter-end. The following securities mentioned in the presentation were held by one or more accounts managed by U.S. Global Investors as of 6/30/2017: VanEck Vectors Junior Gold Miners ETF (GDXJ)

Frank Holmes has been appointed non-executive chairman of the Board of Directors of HIVE Blockchain Technologies. Both Mr. Holmes and U.S. Global Investors own shares of HIVE, directly and indirectly.

